ACADEMIC YEAR 2019-2020 STUDENT ORGANIZATION ASSESSMENT REPORT

Student Life

## UNIVERSITY SPONSOR ORGANIZATIONS

Overview



Add a Footer

100.05

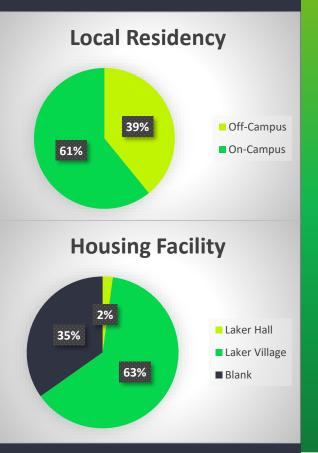
#### **OVERVIEW**

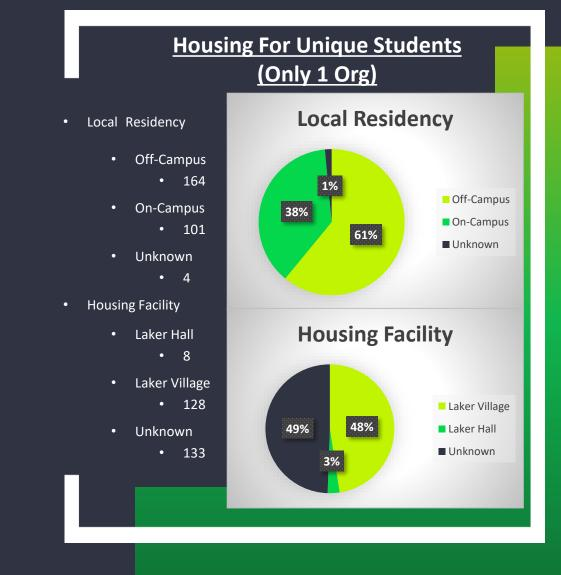
- 313 Total students
- 267 Unique Students
- 100 Duplicate Students
  - 37 Students appear in one or two organizations
  - 5 appear in three or more organizations
- 310 students enrolled in Full-Time, 3 students enrolled in Half-Time, 1 student enrolled for Three Quarter
- 223 Females, 90 Males
- Black or African American, 254 | Asian, 8 | Two or More Races, 12
   White,28 | Unknown, 10 | American Indian or Alaska Native, 1
- Colleges Enrolled
  - Arts & Science > 139
  - College of Business > 56
  - College of Info/Math Sciences > 19
  - School of Nursing > 98
  - Unknown > 3

<u>At R</u>	lisk Lev	els by S	ex and	Clas	sification
Female	2	•	Male		
	<ul> <li>Freshmen</li> <li>•</li> <li>Sophomore</li> <li>•</li> </ul>	Low, 3 Moderate, 20 High, 15		Freshmen • • Sophomor • •	Moderate, 5 High, 4 Unknown, 1
	• Junior •	Unknown, 1 Low , 38 Moderate, 17		Junior • •	Low , 19 Moderate, 5
	Senior • •	Low, 81 Moderate, 28 Unknown, 3	•	Senior • •	Low, 31 Moderate, 8 Unknown, 3
	• Graduate •	Unknown, 2		Graduate •	Unknown, 1

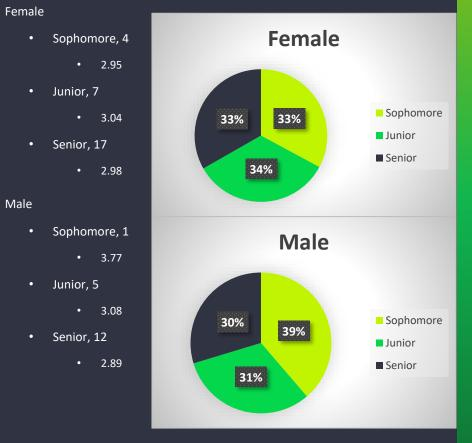
#### HOUSING FOR STUDENTS IN MULTIPLE ORGS

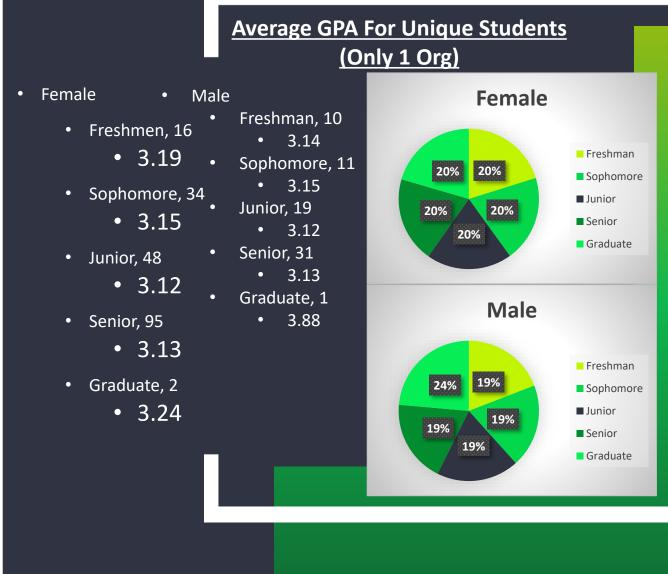
- Local Residency
  - Off-Campus
    - 18
  - On-Campus
    - 28
- Housing Facility
  - Laker Hall
    - 1
  - Laker Village
    - 29
  - Blank
    - 16





#### AVERAGE GPA FOR STUDENTS IN MULTIPLE ORGS

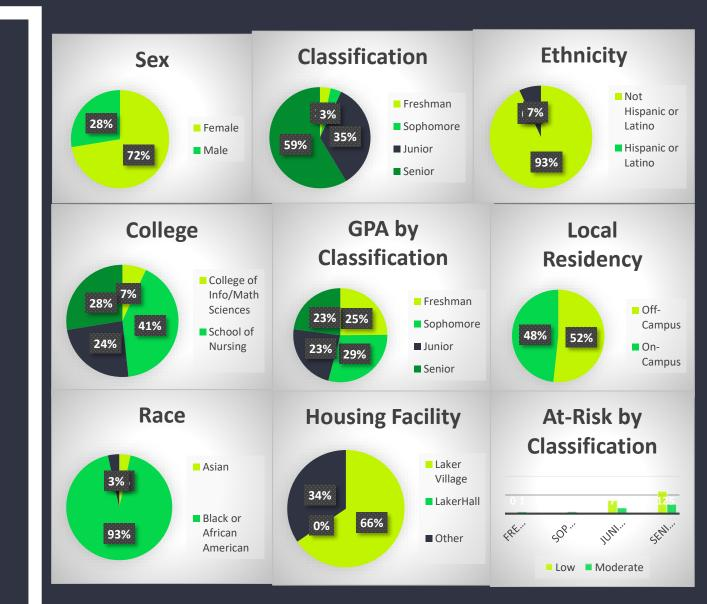




# AMERICORPS

#### **AMERICORPS OVERVIEW**

- Female, 21 | Male, 8
- Freshman (1) | Sophomore (1) | Junior (10) | Senior (17)
- School of Nursing (12) | Arts & Sciences (8) | College of Business (7) | Information/Math Sciences (2)
- Overall Average GPA 3.15
- Student risk level: Low, 19 | Moderate, 10
- Black or African American, 27 | Asian, 1 | Two or More Races
   (1)
- 93 percent of students reported Not Hispanic
- 52 percent live off campus
- 66 percent who live on campus live in Laker Village

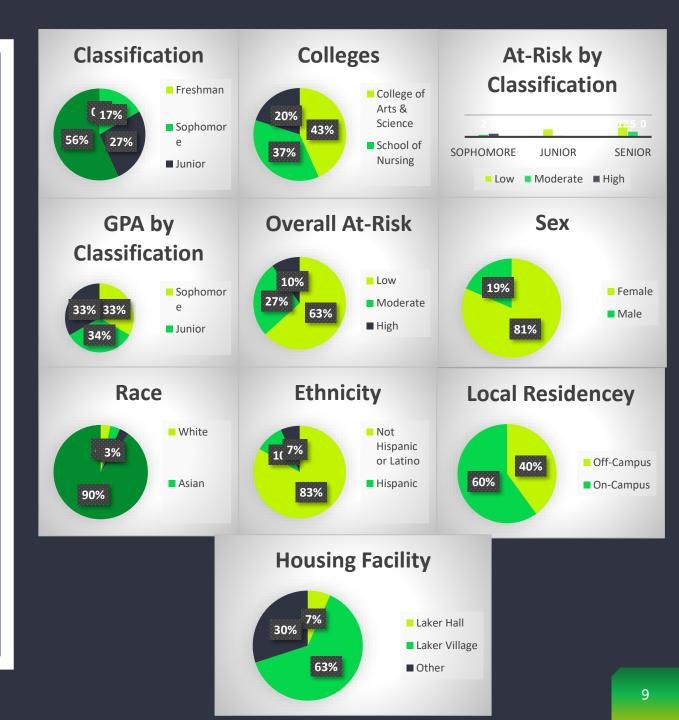


#### **CAMPUS EVENTS COUNCIL**



## CAMPUS EVENTS COUNCIL OVERVIEW

- Female, 22 | Male, 5
- Freshman (0) | Sophomore (5) | Junior (8) | Senior (17)
- School of Nursing (13) | Arts & Sciences (11) | College of Business (6)
- Overall Average GPA 3.07
- Student risk level: Low, 19 | Moderate, 8 | High, 3
- Black or African American, 27 | Asian, 1 | White, 1 | Unknown, 1
- 83 percent of students reported Not Hispanic, 10 percent reported Hispanic.
- 60 percent live on campus
- 63 percent who live on campus live in Laker Village



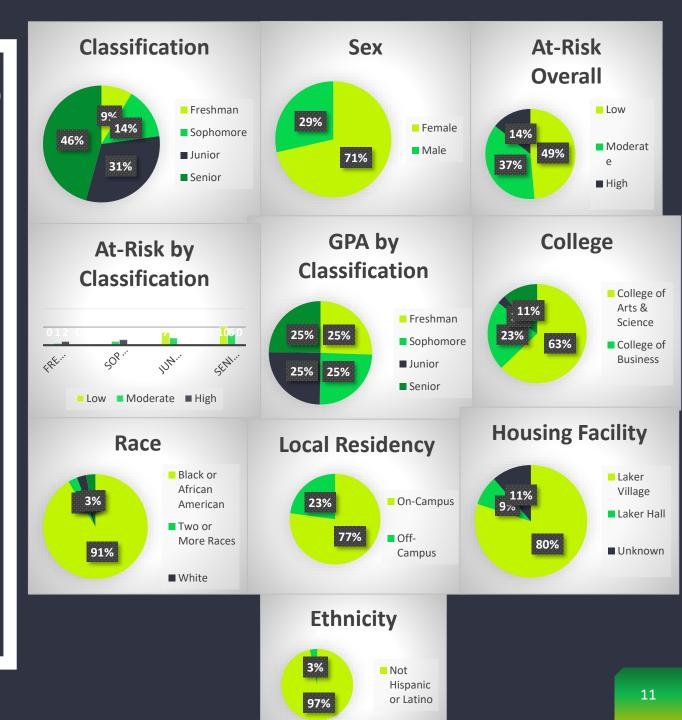



### **CLAYTON STATE INTERNET RADIO**

CSIR

## CLAYTON STATE INTERNET RADIO OVERVIEW

- Female, 25 | Male, 10
- Freshman (3) | Sophomore (5) | Junior (11) | Senior (16)
- School of Nursing (4) | Arts & Sciences (22) | College of Business (8) | Information/ Math Sciences (1)
- Overall Average GPA 2.87
- Student risk level: Low, 17 | Moderate, 13 | High, 5
- Black or African American, 32 | Two or More, 1 | White, 1 | Unknown, 1
- 97 percent of students reported Not Hispanic,
- 77 percent live on campus
- 80 percent who live on campus live in Laker Village

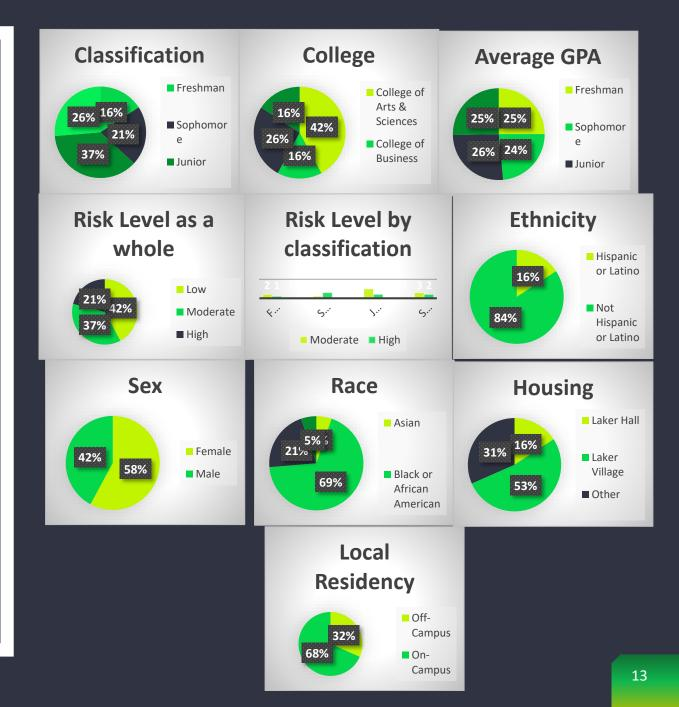




#### **SAC Student Employees**

## SAC STUDENT EMPLOYEES OVERVIEW

- Female, 11 | Male, 8
- Freshman (3) | Sophomore (4) | Junior (7) | Senior (5)
- School of Nursing (5) | Arts & Sciences (8) | College of Business (3) | Information/ Math Sciences (3)
- Overall Average GPA 2.97
- Student risk level: Low, 8 | Moderate, 7 | High, 4
- Black or African American, 13 | Asian, 1 | White, 4 | Unknown, 1
- 84 percent of students reported Not Hispanic,
- 68 percent live on campus
- 53 percent who live on campus live in Laker Village

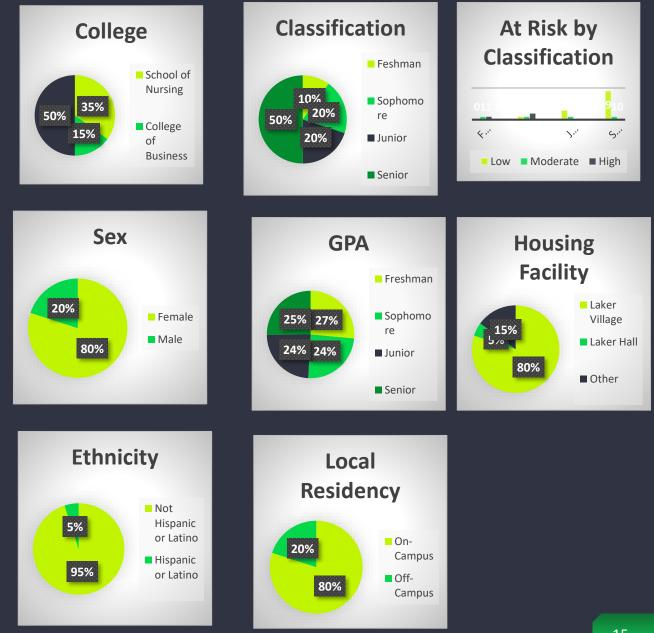


# STUDENT GOVERNMENT ASSOCIATION

S G A

#### **SGA OVERVIEW**

- Female, 16 | Male, 4
- Freshman (2) | Sophomore (4) | Junior (4) | Senior (10)
- School of Nursing (7) | Arts & Sciences (10) | College of Business (3) |
- Overall Average GPA 3.00
- Student risk level: Low, 13 | Moderate, 4 | High, 3
- 100 percent of students are African American
- 95 percent of students reported Not Hispanic,
- 80 percent live on campus
- 80 percent who live on campus live in Laker Village

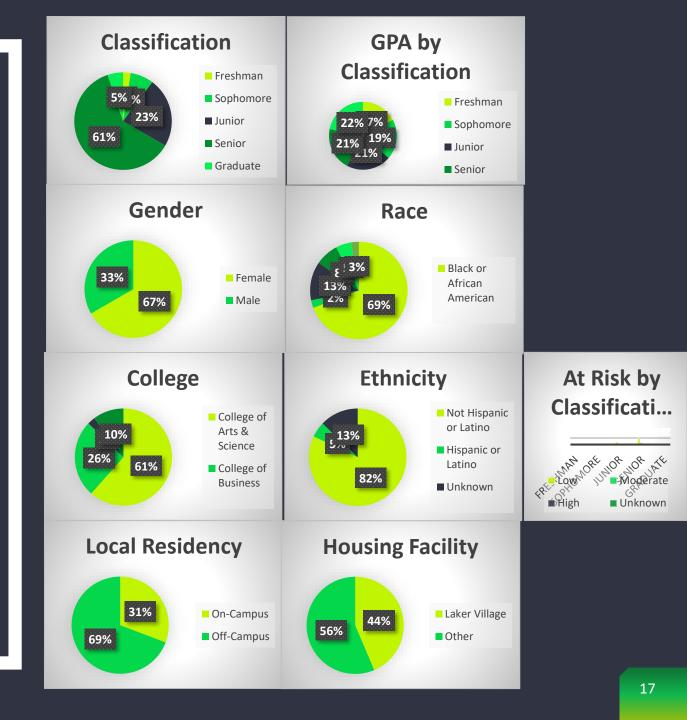


# COUNCIL OF STUDENT LEADERS

CSOL

#### **CSOL OVERVIEW**

- Female, 26 | Male, 13
- Freshman (1) | Sophomore (3) | Junior (9) | Senior (26) |
   Graduate (2)
- School of Nursing (4) | Arts & Sciences (24) | College of Business
   (10) | Information/ Math Sciences (1)
- Overall Average GPA 3.05
- Student risk level: Low, 25 | Moderate, 9 | High, 2 | Unknown, 3
- 69 percent of students are African American
- 82 percent of students reported Not Hispanic,
- 69 percent live off campus
- 44 percent who live on campus live in Laker Village



## NATIONAL SOCIETY OF LEADERSHIP AND SUCCESS

NSLS

#### **NSLS OVERVIEW**

- Female, 111 | Male, 21 | Unknown, 1
- Freshman (15) | Sophomore (29) | Junior (28) | Senior (59) |
   Graduate (1)
- School of Nursing (58) | Arts & Sciences (51) | College of Business (17) | Information/ Math Sciences (5) | Unknown (1)
- Overall Average GPA 3.26
- Student risk level: Low, 72 | Moderate, 44 | High, 11 | Unknown,
  5
- 74 percent of students are African American
- 87 percent of students reported Not Hispanic
- 70 percent live off campus
- 29 percent who live on campus live in Laker Village



## FRATERNITY AND SORORITY COUNCIL

-80

#### **FSC OVERVIEW**

- Female, 22 | Male, 41
- Freshman (1) | Sophomore (7) | Junior (20) | Senior (35)
- School of Nursing (8) | Arts & Sciences (25) | College of Business
   (22) | Information/ Math Sciences (8)
- Overall Average GPA 2.91
- Student risk level: Low, 40 | Moderate, 18 | High, 3 | Unknown,
  2
- Asian, 1 | Black or African American, 55 | Two or More, 5 | Unknown, 1 | White, 1
- Hispanic or Latino, 5 | Not Hispanic or Latino, 55 | Unknown, 3
- Off-Campus, 41 | On-Campus, 22
- Laker Hall, 1 | Laker Village, 32 | Unknown, 31

# All the charts for this section broke. Stop working. l'm sorry ®



#### **OVERVIEW**

- 932 Total students
- 605 students in one student organization
- 327 students in two or more organizations
- 693 Females, 230 Males, Unknown 10
- Black or African American, 702 | White, 97 | Asian, 42
- 85 percent of students are Not Hispanic or Latino
- 57 percent of students are off-campus
- 259 students live in Laker Village
- Average GPA 2.91
- Freshman, 72 | Sophomore, 133 | Junior, 207 | Senior, 472
  | Graduate, 39 | Unknown, 10
- Full-Time, 276 | Half-Time, 7 | Less than half-time, 1 | Three Quarter Time, 19

#### Top 5 Majors

- Health Sciences, 122
- Nursing Basic Licensure, 89
- Psychology & Human Services, 66
- Film Production, 53
- Biology, 50

#### **OVERVIEW**

- 1,548 total memberships
- 57 Registered Advisors
- 783 Student Programs

- 45 Registered Student Groups
  - Academic / Honors 8
  - Cultural/Ethnic 6
  - Social Greek Letter 8
  - Religious/Spiritual 4
  - Service Volunteer 2
  - Special interest 11
  - University Sponsored 6

## DEPARTMENT OF RECREATION AND WELLNESS

DRW

Field		Classification				Gender		Campus		on- Transfer				Campus (Main or Satellite)		
		F	S	J	S	G	Μ	F	On	Off		N	Y	N	Μ	S
Intramurals Sports	73	25	7	19	18	4	49	24	56	17	18	55	5	68	73	0
Skills Clinics	48	9	9	15	14	1	24	24	25	23	22	26	1	47	48	0
Outdoor Adventures	58	13	6	9	28	2	16	42	29	29	16	42	2	56	58	0
Group Exercise	325	109	73	68	73	2	101	224	230	95	124	201	17	308	325	0
Weightlifting Competition	7	0	2	1	3	1	7	0	5	2	3	4	0	7	7	0
<b>Finals Focus</b>	111	47	27	12	23	2	40	71	107	4	23	88	1	110	111	0
Totals:	622	203	124	124	159	12	237	385	452	170	206	416	26	596	622	0